

Technical Data Sheet

Pressure • Temperature • Humidity • Air Velocity • Airflow • Sound level



KT 100 KISTOCK *Temperature datalogger*

- Measure up to 2 parameters
- LCD display
- With or without external input
- Fast data download (1,000 values/second)
- Upt to 12,000 measurement points
- 2 configurable setpoint alarms
- Small dimensions
- Magnetic mounting
 - IP 67 or IP 40 housing and Elastomer protection pads

Technical features

Units displayed		
Resolution		
	1mV, 0.001V, 0.001mA, 0.1A	
External inputs	1 Jack connector (2.5 stereo)	
	2 setpoint alarms on each channel	
Frequency of measurement	. from 1s to 24h	
Working temperature	from –40 to +70°C	
Storage temperature	. from –40 to +85°C	
Battery life	5 years*	
(*) on the basis of 1 mesurement each 15 minutes at 20°C		

Temperature probe

Type of sensor	NTC
Measuring range	40 to +70°C (internal sensor)
0 0	-40 to +120°C (remote probe / optional)
Accuracy*	internal sensor
	±0.4°C (-20°C <t<+70°c)< td=""></t<+70°c)<>
	±0.8°C beyond
	remote probe
	±0.3°C (-25°C <t<+70°c)< td=""></t<+70°c)<>
	±0.5°C beyond

See technical datasheet « Measuring probe and cables for Class 100/200 KISTOCK dataloggers ».

Current input cable (optional) Measuring range......0/4-20mA Accuracy ±0,2%mesure±0,1µA

Measuring range.... 0-2.5V Accuracy ±0,2%mesure±0,1mV Measuring range.... 0-10V Accuracy ±0,2%mesure±0,1mV

Voltage input cable (optional)

Ammeter clamp (optional)

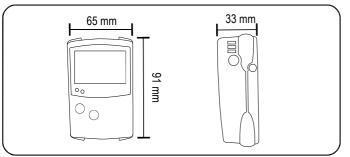
Measuring range...... 0-600A

Accuracy...... ±1 to 2.5% of the value displayed

.....(according to measuring range)

*All accuracies indicated in this document were stated in laboratory conditions and can be guaranteed for measurements carried out in the same conditions, or carried out with calibration compensation.

Dimensions



References

Part number	Internal sensor	Display	External inputs	Protection
KT-100-IN	Yes	No	0	IP 67
KT-100-IO	Yes	1-line	0	IP 67
KT-100-AN	Yes	No	1	IP 40
KT-100-AO	Yes	1-line	1	IP 40

Features of housing

Dimensions	91 x 65 x 33 mm
Weight	. 85g
Display	1-line LCD
	Dimensions of screen : 45 x 17 mm
Control	2 keys (« SELECT » and « OK »)
Material	Compatible with food industry environment
	Housing made of Polycarbonate
	Sides and caps made of Elastomer
Protection	. IP 67 or IP 40
PC communication	. 1 input for Jack connector (male 3.5)
Electronics	Digital electronics
	Lacquer protected circuit board
	Meets RoHS standards
Battery power supply	Lithium 3.6V 1/2 AA
	2 electroluminescent diodes (green, red)
Environment	Air and neutral gases
	-

Connections


External inputs KT 100 A

PC connection input



Jack connectors (2.5) Probes inputs

- NTC temperature
- current input cable
- voltage input cable
- ammeter clamp

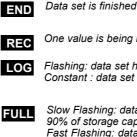


Jack connector (3.5) Input for KISTOCK-PC software





°C..... Temperature in degrees Celsius °F..... Temperature in degrees Fahrenheit V or mV..... Voltage expressed in V or mV A or mA..... Current expressed in A or mA



One value is being recorded

- Flashing: data set has not started yet Constant : data set is in progress
- Slow Flashing: data set is taking 80-90% of storage capacity Fast Flashing: data set is taking 90-100% of storage capacity Constant: storage capacity filled up

Channel no. which is measuring 12



Refresh of displayed measurements



Display of measurement and recording intervals



Status of battery life: 5 levels (4 blocks + empty battery) Flashes when only one block is remaining

The values displayed correspond

to maximum and minimum values

of the channels

Alarm action type: rising or falling action

bRL flashing on the screen + flashing of LEDs : mean that battery must be changed

左 Г Г + flashing of the green LED : detection of communication error 🔶 Press « Select » and « OK » keys to reset the instrument.

Recorder functions

5 recording modes

KISTOCK can record in 5 different ways :

• « Immediate» mode => to record values according to a predefined interval

• « Minimum », « Maximum » and « Average »=> to record automatically the calculation of minimum, maximum or average of values measured during an interval

 « Monitoring »=> to get an accurate history report during error events to help troubleshooting, without stopping the measurement logging. To proceed this way, you just have to define:

- a record interval to be used whilst the readings are beyond the setpoints
- a record interval for the values measured during each reading beyond the setpoints

Furthermore, you can also let your KISTOCK record non-stop (« loop » recording option).

4 types of data set start

Once your recording mode has been set, you can launch your data set :

- with a delayed start (with predefined date and time)
- · with the software
- with push-button
- with « Online » option. In this case, your data sets are directly sent, saved and displayed on your PC in real time.

6 types of data set stop

You can stop your data set :

- according to a date and time (if it was started the same way)
- according to a period
- according to a predefined number of recording points
- once the storage capacity is full
- with « Stop » option of the software
- by holding « OK » key for at least 5s, if this function has been previously activated by the software.

Measuring probes and cables

Large choice of NTC temperature probes: general use, penetration, ambient, wire, Velcro, with handle...

- Current and voltage input cables
 - Ammeter clamps

See technical datasheet « Measuring probes and cables for Class 100/200 KISTOCK dataloggers»)

KILOG software



Configuration and data processing software

KILOG enables you to configure, save and process your data in a very simple way.

- USB interface......Ref. I-KIC2

including KILOG software + 1 USB interface



 KISTOCK-PC interface This USB cable enables you to connect your KISTOCK to your PC. Ref. I-KIC2



KILOG CFR software

KILOG CFR software is the key tool for users who require traceability, in accordance with 21CFR-Part11 standards. Security and integrity of data are guaranteed: it is not possible to modify or tamper with the data.

- Complete set : KILOG CFR software + 1 interface... Ref. KIC2 CFR





KNT data collector

· KNT data collector allows you to collect measurements from one or several KISTOCK directly on-site (500,000 values stored). Data can be displayed and printed from the KNT or downloaded to your PC.

Ref. KNT 300

 Printer for KNT 300 data collector Ref. ITP





Secured wall-mounting bracket

KIMO has designed a new proprietary anti-theft system with no padlock. Your system cannot be unlocked or damaged: your installation is fully secured. Ref. KAV







Once your KISTOCK is set on the mounting plate, insert the key to lock the mounting system

To unlock: insert the key inside the metallic axis, and make ¼ turn. release the metallic axis. Your KISTOCK is now unlocked

Wire extension for NTC temperature probe

Made of PVC HT, 5m long, with Jack connectors (male and female) Ref. KRC 5

Note: you can connect several extensions together (maximum length 25m).

- Lace. Ref. KDC
- Lithium 1/2 AA battery . Ref. KBL

Mounting

KISTOCK can be mounted in different ways; you can also move it or install it very easily.

- Magnetic mounting or wallmounting (see photo)
- Secured mounting (optional, see accessories)



How to change the battery

With 5-year battery life (*), KISTOCK guarantee long-term measurements.

To change the battery.

- · Remove the screw located at the back, with a screw driver
- Remove the front part, along with the old battery.
- Insert the new battery observing the proper polarity.
- Replace the front.
- Tighten the screw.
- Press « Select » and « OK » keys for 2 seconds to refresh battery level.

(*) on the basis of 1 measurement each 15 minutes at 20°C

Calibration

KISTOCK dataloggers can be supplied with calibration certificate as an option.

Warranty period

KISTOCK dataloggers have 1-year guarantee for any manufacturing defect (return to our After-Sales Service required).

www.kimo.fr



Distributed by :